American Society of Mammalogists

Mitochondrial DNA Phylogeography of the New World Flying Squirrels (Glaucomys): Implications for Pleistocene Biogeography Author(s): Brian S. Arbogast Source: *Journal of Mammalogy*, Vol. 80, No. 1 (Feb., 1999), pp. 142-155 Published by: American Society of Mammalogists Stable URL: <u>http://www.jstor.org/stable/1383215</u> Accessed: 10/08/2011 15:42

Your use of the JSTOR archive indicates your acceptance of the Terms & Conditions of Use, available at http://www.jstor.org/page/info/about/policies/terms.jsp

JSTOR is a not-for-profit service that helps scholars, researchers, and students discover, use, and build upon a wide range of content in a trusted digital archive. We use information technology and tools to increase productivity and facilitate new forms of scholarship. For more information about JSTOR, please contact support@jstor.org.



American Society of Mammalogists is collaborating with JSTOR to digitize, preserve and extend access to Journal of Mammalogy.

MITOCHONDRIAL DNA PHYLOGEOGRAPHY OF THE NEW WORLD FLYING SQUIRRELS (*GLAUCOMYS*): IMPLICATIONS FOR PLEISTOCENE BIOGEOGRAPHY

BRIAN S. ARBOGAST

Museum of Natural Science, Louisiana State University, Baton Rouge, LA 70803 Present Address: Department of Biology, Wake Forest University, Winston-Salem, NC 27109

Cytochrome-b sequence data of mitochondrial DNA (mtDNA) were used to infer evolutionary and biogeographic histories of the New World flying squirrels, Glaucomys sabrinus and G. volans. Two distinct mtDNA lineages were recovered within G. sabrinus: a western lineage consisting of populations from western California, Oregon, and Washington, and a much larger "eastern" lineage comprised of populations from the remainder of the species' range (North Carolina, West Virginia, Michigan, Utah, Alaska, eastern Washington, British Columbia, and Alberta). In contrast, only one major mtDNA lineage was recovered within G. volans. Little sequence variation was observed among populations of G. volans ($\leq 0.6\%$), but sequence variation within G. sabrinus was much higher (2.3% and 2.6% within the eastern and western clades, respectively, and 4.3-7.2% between the two clades). The level of sequence divergence observed between the eastern and western mtDNA clades of G. sabrinus (4.3-7.2%) was slightly greater than that observed between the two species, G. sabrinus and G. volans (4.0-6.1%), suggesting the possibility of an unrecognized species within G. sabrinus. Minimum levels of sequence divergence among the three mtDNA clades were nearly equal (ca. 4% in all pairwise comparisons), suggesting that Glaucomys underwent a relatively rapid diversification in the early-to-middle Pleistocene. The mtDNA discontinuity in the Pacific Northwest within G. sabrinus is congruent with similar disjunctions in a variety of vertebrate taxa, suggesting that an ancestral North American boreal ecosystem may have been divided into two distinct communities at this time.

Key words: *Glaucomys*, flying squirrel, mtDNA phylogeography, historical biogeography, cytochrome-b, Pleistocene

Molecular methods of detecting genetic variation within species have led to exciting advances in studies of historical biogeography. Mitochondrial DNA (mtDNA), in particular, has facilitated the use of genealogical trees to examine evolutionary relationships of conspecific populations, or "intraspecific phylogeography" (Avise et al., 1987:519). Several features of mtDNA, including a matrilineal mode of inheritance and rapid rate of evolution, promote rapid geographic sorting of haplotype lineages in the absence of gene flow (Avise et al., 1984). As such, analysis of mtDNA variation often is able to recover intraspecific patterns of population subdivision and genetic differentiation beyond the resolving power of non-molecular approaches.

The New World flying squirrels (*Glaucomys*) are nocturnal sciurids that are capable of gliding locomotion. Although >50 species of flying squirrels currently are recognized, most species are restricted to the Old World, primarily Asia (Nowak, 1991). Two species occur in the New World, the northern flying squirrel, *Glaucomys sabrinus*, and the southern flying squirrel, *G. volans*. The evolutionary relationship between *G. sabrinus* and *G. volans* remains enigmatic. Whereas bacular morphology (Burt, 1960) and immunological distance data (Hight et al., 1974) suggest a distant rela-

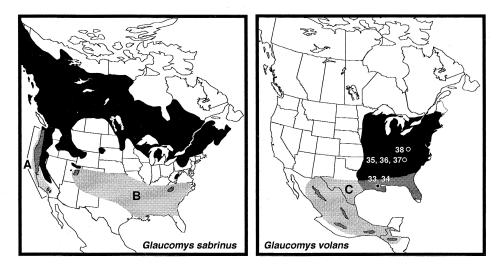


FIG. 1.—Geographic distributions of *Glaucomys sabrinus* (Wells-Gosling and Heaney, 1984) and *G. volans* (Dolan and Carter, 1977) and locations of proposed Pleistocene refugia for the three mtDNA clades recovered in this study. Present distributions of *G. sabrinus* and *G. volans* are shown in black. Generalized locations of proposed Pleistocene refugia (lightly stippled areas) for the western and eastern mtDNA clades of *G. sabrinus* and for *G. volans* are labeled A, B, and C, respectively. Dark stipples designate areas of overlap between present distributions and distributions of proposed refugia. Numbers represent collection localities for *G. volans* in Table 1 and Fig. 2 (collection localities for *G. sabrinus* in Fig. 3).

tionship, chromosomal data (Nadler and Sutton, 1967; Rausch and Rausch, 1982; Schindler et al., 1973) and numerous morphological characters (Essner, 1996; Thorington et al., 1996) suggest that the two species may be closely related.

Glaucomys sabrinus and G. volans have largely non-overlapping geographic distributions in North America (Fig. 1). G. sabrinus is tied closely to boreal forests and has a large distribution, continuous across northern North America through central Canada, with several disjunct populations occurring in mountainous regions of the United States. In contrast, G. volans is associated closely with hardwood forests. Its distribution is continuous across the eastern one-half of the United States as far north as southern Canada; like G. sabrinus, G. volans has a few small, disjunct southern populations, in this case, in Mexico and Central America.

Throughout the Pleistocene, vegetational and faunal distributions over much of North

America were modified radically and repeatedly in response to changes in climate, sea level, and position of glacial fronts (Ritchie, 1987; Wright and Frey, 1965). From geological and paleobotanical investigations of these events, it appears that forest types of North America were telescoped greatly south of the glacial margins (Ritchie, 1987; Whitehead, 1965). Boreal forests occupied relatively broad areas south of advancing glaciers in the southcentral United States and also persisted along the Pacific coast. Similarly, deciduous forests occupied the southern Appalachian valleys and other parts of the southeastern United States and Middle America. Based on Pleistocene fossil remains, it appears that many faunal distributions followed movement of their characteristic vegetational types quite closely (Hibbard et al., 1965).

I used mtDNA data to clarify the evolutionary relationship between G. sabrinus and G. volans and assess the relative importance of Pleistocene vegetational shifts and other environmental impediments to gene flow in shaping patterns of genetic variation and population subdivision within the New World flying squirrels.

MATERIALS AND METHODS

Blood or tissue samples were obtained from 32 individuals of *G. sabrinus* and 6 individuals of *G. volans* from representative localities throughout their respective geographic distributions (Table 1). In addition, a portion of the foot pad of a mounted specimen of the giant flying squirrel, *Petaurista petaurista*, was obtained from the Sarawak Museum, Borneo, Malaysia. All unused tissues from this study have been deposited in the Collection of Genetic Resources at either the Museum of Natural Science, Louisiana State University (LSUMZ) or the Burke Museum of Natural History, University of Washington (UWBM).

Tissue samples were stored at -70° C until DNA isolations were performed. Total DNA extractions from either tissues or blood were conducted using either the phenol-chloroform method described by Hillis et al. (1996) or the chelex-solution method (Walsh et al., 1991). Isolated DNA was stored at -20° C.

A 402 base-pair (bp) fragment of the cytochrome-b gene of mtDNA was amplified using the polymerase chain reaction (PCR-Mullis and Faloona, 1987; Saiki et al., 1988). The primers L14724 (5' CGAAGCTTGATATGAAAAA CCATCGTTG-3') and H15149 (5' AAACTGCA GCCCCTCAGAATGATATTTGTCCTCA-3') were used for double-stranded amplifications and sequencing. Primer names indicate the DNA strand (H, heavy or L, light) and the position of the 3' end of the oligonucleotide sequence of humans (Anderson et al., 1981). Both primers were taken from Irwin et al. (1991). Concentrations and volumes of the reagents used in amplifications were as follows: 1 µl DNA template (10 ng/µl), 2.5 µl of each primer (10 mmol); 5 µl of 10X Promega thermo buffer (Promega, Madison, WI); 0.95 µl of NTPs (10 mmol each); 3 µl of MgCl₂ (25 mmol); 34.8 µl of H₂O; and 0.25 µl of Promega Taq polymerase (total reaction volume = 50 μ l). Thermal-cycling parameters were: 93°C for 3 min, 41°C for 10 s, increasing to 72°C over 3 min, followed by 72°C for 2 min (1 cycle); 93°C for 45 s, 42°C for 10 s, increasing to 72°C over 3 min, followed by 72°C for 2.5 min (3 cycles); 93°C for 45 s, 56°C for 1.5 min, and 72°C for 2.5 min (30 cycles); and 72°C for 10 min (1 cycle).

Both automated and Sanger sequencing (Sanger et al., 1977) were used to sequence 315 bp of the 402 bp fragment. Sanger sequencing was conducted using 5 μ l of the double-stranded PCR product with the Sequenase® PCR Sequencing Kit (Version 2.0, T7 DNA Polymerase; United States Biochemical, Cleveland, OH) and sequencing grade ³⁵S labeled dATP. The same primers were used for PCR amplification and sequencing. To minimize sequencing errors, both strands were sequenced for each individual. Samples were run on polyacrylamide gels (6-8%) and visualized by autoradiography. Automated sequencing was performed with an ABI Prism 377 automated sequencer (Perkin-Elmer Applied Biosystems, Foster City, CA) at the Bowman Gray School of Medicine, Wake Forest University (Winston-Salem, NC).

MacClade (Version 3.01-Maddison and Maddison, 1992) was used to identify unique haplotypes, reconstruct amino-acid sequences, and estimate transition bias in the data set. Estimates of sequence divergence for all possible pairwise combinations of taxa were calculated under the two-parameter model of Kimura (1980) in the computer program PHYLIP (Felsenstein, 1995). Both maximum-likelihood and parsimony methods of phylogenetic analysis were used to infer gene genealogies of mtDNA from sequence data. Maximum-likelihood analysis was performed using the DNAML (DNA maximum-likelihood) program in PHYLIP (Felsenstein, 1995), and parsimony analysis was conducted in the computer program PAUP (Phylogenetic Analysis Using Parsimony Version 3.1.1-Swofford, 1993). Petaurista petaurista was designated as an outgroup taxon in all phylogenetic analyses; although the monophyly of the flying squirrels has been questioned (Weigl, 1969), molecular data suggests that P. petaurista is more closely related to Glaucomys than any non-volant sciurid assayed to date (V. L. Roth, pers. comm.). Parsimony analyses were performed with all character state changes weighted equally and also with transversions weighted 3.15:1 over transitions (based on the transition bias estimated across all positions and all taxa, including the outgroup, in MacClade-Maddison and Maddison, 1992).

The data set was subjected to 1,000 bootstrap replicates, employing the heuristic search and strict consensus-tree options (PAUP-Swofford, 1993). Only unique haplotypes were included in bootstrap analyses, and all sites were used as characters. Maximum-likelihood analysis was performed using empirically observed base frequencies and the estimated transition: transversion ratio of 3.15:1. Dates of divergence among major mtDNA clades were based on estimated minimum levels of between-clade sequence divergence observed at third positions of codons and an estimated rate of divergence for these positions of ca. 10–15% per 1.0 \times 10⁶ years (modified from Irwin et al., 1991, and Thomas and Martin, 1993).

RESULTS

Twenty unique haplotypes were observed among the 38 individuals of Glaucomys sampled. Of the 315 bp of the cytochromeb gene examined, 88 characters were variable and 44 were parsimony informative. Estimated values of pairwise-sequence divergence among taxa range from 0 to 7.2% within G. sabrinus, from 0 to 0.6% within G. volans, and from 4.0 to 6.1% between the two species. Within Glaucomys, observed transition: transversion ratios were approximately eight-fold higher for third positions than for first and second positions combined (21:1 and 2.7:1, respectively). As typically observed in mammalian cytochrome-b sequences, there was a marked base-composition bias (i.e., the four bases are not represented in equal proportions) in the form of a lack of guanines (G) in the sense strand (Brown et al., 1982; Irwin et al., 1991). This bias is strongest at third positions, where guanines comprise <3% of the total base composition.

Maximum-likelihood and parsimony analyses of the sequence data yielded similar trees, all of which contained the same three major clades (Fig. 2). In addition to a clade consisting of all individuals of *G. volans* sampled, two distinct mtDNA lineages were recovered within *G. sabrinus*: a western lineage consisting of populations from western Washington, California, and Ore-

gon; and a larger "eastern" lineage comprised of populations from the remainder of the species' range (eastern Washington, British Columbia, Alberta, Alaska, Utah, Michigan, West Virginia, and North Carolina). Both unweighted and weighted parsimony produced the same six most-parsimonious trees. The six most-parsimonious trees produced by unweighted parsimony had 92 steps each, with a consistency index of 0.819 (all characters included). Both the maximum-likelihood tree and each of the six most-parsimonious trees supported a paraphyletic association of the eastern and western mtDNA clades of G. sabrinus. However, this node received relatively weak bootstrap support.

Although the maximum-likelihood and parsimony analyses recovered the same three major mtDNA clades within Glaucomys (Fig. 2), intraclade relationships within G. sabrinus were more resolved in the maximum-likelihood tree . For example, relationships among haplotypes comprising the eastern clade of G. sabrinus largely were unresolved in the parsimony trees, but the maximum-likelihood tree supported clear southeast-to-northwest phylogeographic structuring. That is, those localities further to the south and east were typically basal to those found more to the north and west. Similarly, relationships within the western mtDNA clade of G. sabrinus were resolved slightly more in the maximum-likelihood tree than in the parsimony trees, but in all cases the haplotypes sampled from coastal Oregon were basal to haplotypes sampled from southern California and western Washington. Both methods of phylogenetic analysis recovered the same topology of relationships within the mtDNA clade corresponding to G. volans.

Estimates of pairwise-sequence divergence between haplotypes within each clade of *Glaucomys* were small ($\leq 2.6\%$ within each clade of *G. sabrinus* and $\leq 0.6\%$ within *G. volans*) relative to that between the three clades (a minimum of 4.0\%). The level of estimated sequence di-

|--|

					Museum tissue
Species	Sample no.	State or province	Locality	Subspecies	number
G. sabrinus					
	1.	West Virginia (WV)	Pendleton County	fuscus	LSUMZ: M-5745
	5	West Virginia (WV)	Pendleton County	fuscus	LSUMZ: M-5747
	з.	West Virginia (WV)	Webster County	fuscus	LSUMZ: M-5722
	4.	North Carolina (NC)	Mitchell County	coloratus	LSUMZ: M-5748
	5.	North Carolina (NC)	Mitchell County	coloratus	LSUMZ: M-5750
	6.	North Carolina (NC)	Mitchell County	coloratus	LSUMZ: M-5753
	7.	Utah (UT)	Summit County	lucifigus	LSUMZ: M-3013
	×.	Utah (UT)	Summit County	lucifigus	LSUMZ: M-3014
	.6	Michigan (MI)	Mackinac County	macrotis	LSUMZ: M-5761
	10.	Michigan (MI)	Otsego County	macrotis	LSUMZ: M-5758
	11.	Alberta (AB)	Edmonton	sabrinus	LSUMZ: M-3442
	12.	Alberta (AB)	Edmonton	sabrinus	LSUMZ: M-3443
	13.	Alberta (AB)	Edmonton	sabrinus	LSUMZ: M-3444
	14.	Alaska (AK)	Fairbanks	yukonensis	LSUMZ: M-5756
	15.	Alaska (AK)	Fairbanks	yukonensis	LSUMZ: M-5757
	16.	British Columbia (BC)	Vancouver	fuliginosus	BSA: 230
	17.	British Columbia (BC)	Vancouver	fuliginosus	BSA: 231
	18.	British Columbia (BC)	Vancouver	fuliginosus	BSA: 232
	19.	British Columbia (BC)	Vancouver	fuliginosus	BSA: 233
	20.	Washington (WA)	Okanogan County	fuliginosus	UWBM: 49067
	21.	Washington (WA)	Okanogan County	fuliginosus	UWBM: 49068
	22.	Washington (WA)	Okanogan County	fuliginosus	UWBM: 49070
	23.	Washington (WA)	Okanogan County	fuliginosus	UWBM: 49071
	24.	Washington (WA)	Pierce County	oregonensis	LSUMZ: M-5739
	25.	Washington (WA)	Pierce County	oregonensis	LSUMZ: M-5740
	26.	Washington (WA)	Snohomish County	oregonensis	LSUMZ: M-5730
	27.	Washington (WA)	Snohomish County	oregonensis	LSUMZ: M-5731
	28.	Oregon (OR)	Douglas County	oregonensis	LSUMZ: M-5733
	29.	Oregon (OR)	Douglas County	oregonensis	LSUMZ: M-5734
	30.	Oregon (OR)	Douglas County	oregonensis	LSUMZ: M-5735
	31.	California (CA)	San Bernardino County	californicus	LSUMZ: M-5741
	32.	California (CA)	San Bernardino County	californicus	LSUMZ: M-5742

Species	Sample no.	State or province	Locality	Subspecies	Museum tissue number
G. volans					
	33.	Louisiana (LA)	East Baton Rouge Parish	saturatus	LSUMZ: M-5768
	34.	Louisiana (LA)	East Baton Rouge Parish	saturatus	LSUMZ: M-1957
	35.	Tennessee (TN)	Carter County	volans	LSUMZ: M-5765
	36.	Tennessee (TN)	Carter County	volans	LSUMZ: M-5766
	37.	Tennessee (TN)	Carter County	volans	LSUMZ: M-5767
	38.	West Virginia (WV)	Kanawha County	volans	LSUMZ: M-5762
P. petaurista					
	39.	Sarawak	Borneo, East Malaysia		BSA: 244

TABLE 1.—Continued

vergence observed between haplotypes of the eastern and western mtDNA clades of *G. sabrinus* (4.3–7.2%) was slightly greater than that observed between the two species, *G. sabrinus* and *G. volans* (4.0–6.1%).

DISCUSSION

Phylogenetic analyses.-Both maximum-likelihood and parsimony methods of phylogenetic inference support the existence of the same three major mtDNA clades within the Glaucomys sampled. In addition, both methods suggest that G. sabrinus may be a paraphyletic species. Intraclade relationships within G. sabrinus were more resolved in the maximum-likelihood tree than in the parsimony trees, probably because parsimony analysis ignores branch lengths when evaluating a tree, and maximum-likelihood analysis does not. Under a maximum-likelihood approach, changes are considered to be more likely to occur along a longer branch than along a shorter branch, and, as a result, some characters that are phylogenetically uninformative under a parsimony criterion may be informative in maximum-likelihood analysis (Swofford et al., 1996). The potentially higher number of informative characters utilized by maximum-likelihood analysis relative to parsimony analysis may lead to increased phylogenetic resolution when few characters differ between taxa (as is the case between the closely related mtDNA haplotypes in this study).

In addition to the potentially higher number of informative characters recognized by maximum-likelihood analysis, two additional characteristics make maximum-likelihood analysis more appealing than parsimony analysis as a method of phylogenetic inference for this study. First, the strong base-compositional bias observed in data from *Glaucomys* can be incorporated into the underlying model of nucleotide substitution in maximum-likelihood analysis. Such base-compositional bias cannot be addressed in parsimony analysis. Second, maximum-likelihood is typically the meth-

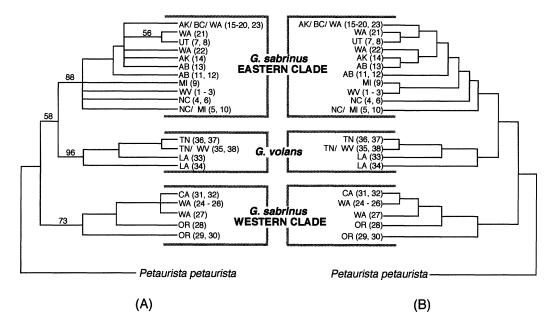


FIG. 2.—Phylogenetic trees representing relationships among mtDNA haplotypes of *Glaucomys*: A) the 50% majority-rule consensus of six most-parsimonious trees; bootstrap values >50% (based on 1,000 replicates) are shown at each node; and B) the maximum-likelihood tree (transversions weighted 3.15:1. Numbers and abbreviations of localities in Table 1.

od of phylogenetic inference with the lowest associated variance (i.e., it is the method least affected by sampling error when the number of nucleotides sampled per taxa is relatively small-Swofford et al., 1996). This quality may make maximum-likelihood analysis a better choice than parsimony analysis for intraspecific phylogeographic studies designed to maximize number of individuals and localities sampled rather than number of nucleotides sampled per individual. In this study, the two methods of phylogenetic inference largely converged on the same tree topology, differing only in the level of phylogenetic resolution recovered within the eastern and western clades of G. sabrinus (Fig. 2).

Taxonomic implications.—Patterns of mtDNA variation observed in this study suggest that the current taxonomic classification of the New World flying squirrels (i.e., two distinct, congeneric species) may not be an accurate reflection of evolutionary relationships within the group. Three, rather than two, distinct mtDNA lineages (one within G. volans and two within G. sabrinus) were identified within Glaucomys. The mtDNA discontinuity within G. sabrinus supports diagnoses of Bachman (1839) and Dalquest (1948) who recognized the Oregon and Washington coastal forms of G. sabrinus as a distinct species (Pteromys oregonensis) and highly distinct subspecies (G. s. oregonensis), respectively. However, phenotypic differences described by Bachman (1839) and Dalquest (1948) have not been quantified rigorously, and no marked differences are apparent in bacular morphology of the two clades of G. sabrinus (R. W. Thorington, Jr., pers. comm.; B. S. Arbogast, in litt.). Furthermore, the paraphyly within G. sabrinus may reflect incomplete sorting of ancestral mtDNA lineages rather than the true evolutionary relationships among clades (Avise et al., 1984; Patton and Smith, 1994). Therefore, it remains unclear if the two mtDNA clades of G. sabrinus exhibit species-level differentiation.

Divergence within the New World flying

mtDNA clades of Glaucomys. Sequence divergence values are based on the two-parameter ma Kimura (1980). Dates of divergence are estimated based on a rate of divergence for third po of the rodent cytochrome-b gene of ca. $10-15\%/1.0 \times 10^6$ years.				
	Pairwise sequence divergence (%)		Estimated date of	
		Third positions	divergence	

All positions

4.0

4.2

4.3

TABLE 2.—Minimum levels of sequence divergence and estimated dates of divergence among

squirrels.—Pairwise comparisons reveal	div
that levels of estimated sequence diver-	rat
gence among the three clades of Glaucomys	cre
are nearly equal (Table 2), suggesting that	ma
the clades diverged from one another rela-	ver
tively rapidly and contemporaneously. A	wit
quick three-way diversification within	for
Glaucomys may explain the relatively low	pos
bootstrap support observed at the node de-]
fining the relationship among the three	dat
clades (Fig. 2).	bas

mtDNA clades

G. volans versus G. sabrinus-East

G. volans versus G. sabrinus-West

G. sabrinus-East versus G. sabrinus-West

Irwin et al. (1991), relying on dates of divergence estimated from fossil material for a number of mammalian taxa, estimated that the average rate of sequence divergence at third positions of the cytochrome-b gene of mammals is ca. 10% per 1.0×10^6 years. Thomas and Martin (1993) subsequently advocated the use of that rate in studies of sciurid evolution, showing that its application produces estimated dates of divergence within the North American ground squirrels that are consistent with Black's (1963) interpretation of the fossil record for this group. However, the relative rate of molecular evolution in rodents has been estimated to be ca. 1.5-2 times faster than that of other mammalian lineages (Britten, 1986; Dewalt et al., 1993; Li et al., 1987, 1990; Wu and Li, 1985), suggesting that the rate of divergence for the third positions of the cytochrome-b gene of many lineages of rodents may be considerably higher than $10\%/1.0 \times 10^6$ years. In fact, if dates of divergence in Thomas and Martin's (1993) study had been based on a rate of sequence

vergence of ca. $15\%/1.0 \times 10^6$ years, ther than a rate of 10% (a 1.5-fold inease over the generalized rate for mamals), the resulting estimated dates of dirgence would have been highly consistent th the alternative evolutionary time scale r North American ground squirrels prosed by Hafner (1984).

only

12.7

11.5

11.6

I estimated upper and lower limits of tes of divergence within Glaucomys sed on rates of divergence for third positions of the cytochrome b gene of 10% and $15\%/1.0 \times 10^6$ years, respectively (Table 2). The three lineages of Glaucomys appear to have diverged from one another in the early-to-middle Pleistocene, ca. 0.7-1.3 \times 10⁶ years ago (Table 2). This time frame is temporally coincident with dramatic decreases in global temperatures as indicated by oxygen-isotopic, coarse-fraction, and benthoic foraminiferal records (Bergrenn et al., 1980; Peterson and Lohmann, 1982), indicating that diversification in Glaucomys may have been linked to the onset of major glacial cycles in the first half of the Pleistocene.

Biogeographical implications.—The distinct phylogeographic discontinuity between the eastern and western lineages of G. sabrinus (Fig. 3) suggests that a major environmental impediment to gene flow in the Pacific Northwest has strongly influenced the large-scale population structure of this species. In the Pacific Northwest, many vertebrate taxa, including several genera of squirrels (Tamias, Spermophilus,

 $(1.0 \times 10^6 \text{ years})$

0.85-1.3

0.77 - 1.2

0.77 - 1.2

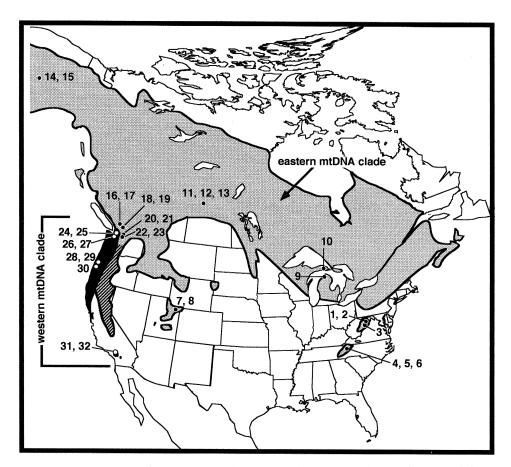


FIG. 3.—Phylogeography of *Glaucomys sabrinus* showing geographic distributions of the eastern (gray) and western (black) mtDNA clades. The location of the mtDNA discontinuity between the eastern and western mtDNA clades remains to be established within the unsampled areas of the southern Cascades and Sierra Nevadas (barred area). Locality numbers and abbreviations in Table 1 and Fig. 2.

Sciurus, and Tamiasciurus), show either a genetic or distributional discontinuity that aligns closely with the observed phylogeographic discontinuity of mtDNA observed in this study for *G. sabrinus*. The level of concordance between the phylogeographic patterns of *G. sabrinus* and Tamiasciurus is particularly striking. The present distribution of *G. sabrinus* is remarkably similar to the combined distributions of Tamiasciurus hudsonicus and *T. douglasii*, with a distributional discontinuity (Hall, 1981) between the two species of Tamiasciurus occurring in the same area as the mtDNA discontinuity observed in this study for *G. sabrinus*. The possibility that coincident patterns between *Tamiasciurus* and *Glaucomys* were caused by a shared historical vicariant event is supported by a diverse array of vertebrate taxa that exhibit a similar genetic discontinuity in the Pacific Northwest (Arbogast, 1996). These include, among others, muledeer (*Odocoileus hemionus*—Cronin, 1992), the American black bear (*Ursus americanus*—Byun et al., 1997; Cronin et al., 1991; Wooding and Ward, 1997), the leopard frog (*Rana pretiosa*—Green et al., 1996), giant salamanders (*Dicamptodon*— Good, 1989), the common yellowthroat, *Geothlypus trichas*, and the rufous-sided towhee, *Pipilo erythrophthalmus* (Ball and Avise, 1992), chickadees (*Parus*—Gill et al., 1993), and the fox sparrow (*Passerella iliaca*—Zink, 1996).

Repeated advances into Washington by the Cordilleran ice sheet and alpine glaciers, beginning ca. 1.0×10^6 years ago (Westgate et al., 1987) may have acted as major barriers to gene flow for many taxa, isolating populations along the western coast of the United States from conspecific populations in the interior of North America. The diversity of taxa that appear to have been affected by such a barrier in the Pacific Northwest suggests that a formerly contiguous North American boreal ecosystem may have been divided into two distinct communities in the early-to-middle Pleistocene. Subsequent glacial advances and large-scale flooding events (Baker, 1983; Westgate et al., 1987) may have reinforced such a division by repeatedly establishing geographic barriers to gene flow in the latter half of the Pleistocene. Following the initial divergence of the eastern and western clades of G. sabrinus, the two clades appear to have occupied separate refugia during periods of glacial maxima: a refugium along the western coast of the United States for the western clade, and a refugium in the south-central United States for the eastern clade (Fig. 1). Existence of boreal refugia in the south-central United States during the Pleistocene is supported by floristic reconstructions of the region and the fossil record. The paleobotanical record indicates that during the most recent (Wisconsin) glacial maximum, typical boreal tree species such as spruce (Picea) were restricted to the south-central United States (Davis, 1983; Ritchie, 1987). Fossil remains of G. sabrinus from Peccary Cave, Arkansas, dating to ca. 14,000 years ago, reveal that the distribution of G. sabrinus was similarly displaced south at this time (Kurtén and Anderson, 1980). Following glacial retreats, boreal forests appear to have recolonized most of northern North America quickly, with spruce reappearing

in the post-Wisconsinan record of Alaska by ca. 8,000 years ago (Ritchie, 1987).

The mtDNA data support a rapid southeast-to-northwest post-Wisconsin range expansion by the eastern mtDNA clade of G. sabrinus, closely paralleling that of boreal forests. For example, within the eastern mtDNA clade of G. sabrinus, populations from Alaska and the southern Appalachians exhibit < 2% sequence divergence from one another, despite being geographically separated by >8,000 km. This pattern, wherein low levels of haplotypic diversity are observed over broad portions of northern North America, has been observed in other taxa (Avise et al., 1984, 1987; Gill et al., 1993), and is characteristic of populations that are presumed to have undergone rapid, post-glacial, northward dispersal from a limited population source (Ball and Avise, 1992; Gaines et al., 1997; Gill et al., 1993). The greatest level of sequence divergence within G. sabrinus (7.2%) occurs between those populations found just to the east and just to the west of the crest of the Cascade mountains in Washington (populations 20-23 and 24-27 of the eastern and western clades, respectively; Fig. 3), further suggesting that the two mtDNA clades of this species have come into secondary contact in the Pacific Northwest only recently, following a rapid post-Wisconsinan range expansion by the eastern clade. Wooding and Ward (1997) recently observed a similar pattern of secondary contact among distinct eastern and western mtDNA clades of the American black bear.

Compared with the eastern mtDNA clade, the western lineage of *G. sabrinus* exhibits a greater level of intra-clade sequence variation ($\leq 2.6\%$), despite ranging over a smaller geographical area. This suggests that since its divergence, the biogeographic history of the western clade of *G. sabrinus* has been more complicated than that of the eastern clade. Multiple vicariant events, resulting in repeated fragmentation of populations, may have acted to increase haplotypic diversity within the western

clade of *G. sabrinus*. In contrast to the evidence supporting a rapid post-Wisconsin range expansion of the eastern mtDNA clade of *G. sabrinus*, the western mtDNA clade appears to have expanded its range only slightly northward following glacial retreats—a pattern characteristic of those taxa comprising the contemporary Pacific Coast mammalian fauna (Dalquest, 1948).

Disjunct populations of G. sabrinus currently found in mountainous regions of the United States (Fig. 1) are, in all cases, closely related to nearby, more northern populations within the contiguous part of the species' range (Figs. 2 and 3). For example, populations of the two disjunct, Appalachian subspecies of G. sabrinus, G. s. coloratus, and G. s. fuscus are related closely to populations of G. s. macrotis from Michigan. Similarly, disjunct populations of the subspecies G. s. lucifigus from Utah are related closely to populations of G. s. fuliginosus from eastern Washington, as well as to the other, more northern subspecies (i.e., G. s. sabrinus and G. s. yukonensis) sampled from the western region of the eastern mtDNA clade (Table 1, Fig. 3). This evidence suggests that the disjunct montane populations of G. sabrinus are late Pleistocene relicts, isolated only recently from the more northern, continuous populations by northward movement of forest types following glacial retreats. It is unclear if the proposed south-central refugium extended far enough west during glacial maxima to allow direct recolonization of the Rocky Mountains, or if these mountains were recolonized more recently from the north as the eastern clade of G. sabrinus extended its range westward across northern North America.

Although not sampled as broadly as G. sabrinus, patterns of genetic variation in G. volans are consistent with Pleistöcene shifts in the distribution of deciduous forests, especially forests dominated by oak (Quercus) and hickory (Carya—Davis, 1983). Populations of G. volans from North Carolina, West Virginia, and Louisiana exhibit

a remarkably low level of sequence divergence ($\leq 0.6\%$), suggesting that this species has undergone a relatively recent and severe bottleneck, followed by a rapid post-Wisconsin range expansion (Ball and Avise, 1992; Gaines et al., 1997). The paraphyly observed within populations of G. v. saturatus from Louisiana (Fig. 2) may be associated with similar disjunctions observed in a variety of vertebrate taxa inhabiting the southeastern United States, including the Carolina chickadee (Parus carolinensis-Gill et al., 1993), various freshwater fish (Fundulus-Wiley and Mayden, 1985), water snakes (Nerodia-Lawson, 1987), and rabbits (Sylvilagus-Chapman and Feldhamer, 1981; Chapman and Willner, 1981). Many of these southeastern discontinuities in mtDNA center near the Apalachicola River in northwestern Florida and southeastern Alabama, or along a disjunction corresponding to the Mobile Bay and Tombigbee River (Gill et al., 1993). No additional phylogeographic discontinuities are evident in the geographic area sampled (disjunct populations of Mexico and Central America were not examined).

Overall, evidence from mtDNA strongly suggests that the evolutionary history of flying squirrels in New World has been shaped profoundly by Pleistocene glacialinterglacial cycles and associated changes in geographic distributions of the boreal and deciduous forest habitats of North America. Phylogeographic discontinuities observed in both G. sabrinus and G. volans align with similar discontinuities in a variety of other North American vertebrates, suggesting that forest fragmentations during the Pleistocene may underlie a common pattern in the phylogeography of North American forest taxa (Arbogast, 1996; Wooding and Ward, 1997). In particular, the distinct Pacific Northwest discontinuity shared by G. sabrinus and a wide variety of taxonomically diverse, boreally distributed vertebrates argues for an evolutionary scenario wherein the boreal-forest ecosystem of North America was fundamentally divided into two distinct communities in the early-to-middle Pleistocene.

GENBANK ACCESSION

Sequences referred to in this paper have been deposited in the GenBank sequence database under accession numbers AF063029– AF063067.

ACKNOWLEDGMENTS

This study was supported in part by a Grantin-Aid of Research from the American Society of Mammalogists and a research grant from Sigma Xi. I thank the following people for their assistance in the laboratory and in the preparation of this manuscript: M. S. Hafner, J. W. Demastes, T. A. Spradling, F. X. Villablanca, P. D. Sudman, P. D. Weigl, K. A. Kron, and R. A. Browne. For their assistance in the field, I would like to thank D. L. Reed, P. D. Sudman, A. J. Schwandt, D. Ransome, and D. E. Hoekstra. I also thank the following for providing additional tissue samples for this study: P. D. Weigl, K. Larsen, M. S. Hafner, and the Museum of Natural Science, Louisiana State University; H. Pawelczyk and the Monongahela National Forest; C. Stihler, J. Wallace, and the West Virginia Department of Natural Resources; T. M. Wilson and the Pacific Northwest Research Station, Olympia, Washington; J. A. Cook, J. R. Demboski, and the University of Alaska Museum, Fairbanks; G. J. Kenagy, J. Rozdilsky, and the Burke Museum of Natural History, University of Washington, Seattle; and P. Myers and the Museum of Zoology, University of Michigan, Ann Arbor. I extend special thanks to R. W. Thorington, Jr., National Museum of Natural History, Washington, D.C., for his assistance in examining the bacular morphology of G. sabrinus, and to C. Leh, Sarawak Museum of Natural History, Kuching, Malaysia, for providing tissue samples of P. petaurista.

LITERATURE CITED

- ANDERSON, S., ET AL. 1981. Sequence and organization of the human mitochondrial genome. Nature, 290: 457-465.
- ARBOGAST, B. S. 1996. Intraspecific phylogeography of the New World flying squirrels (*Glaucomys*). M. S. thesis, Louisiana State University, Baton Rouge.
- AVISE, J. C., J. E. NEIGL, AND J. ARNOLD. 1984. Demographic influences on mitochondrial DNA lineage survivorship in animal populations. Journal of Molecular Evolution, 20:99–105.

- AVISE, J. C., ET AL. 1987. The mitochondrial DNA bridge between populations genetics and systematics. Annual Review of Ecology and Systematics, 3: 489-522.
- BACHMAN, J. 1839. The following species must be added to the list of Mr. Townsend's quadrupeds. Journal of the Academy of Natural Sciences of Philadelphia, 8:101-103.
- BAKER, V. R. 1983. Late-Pleistocene fluvial systems. Pp. 115–129, *in* Late-Quaternary environments of the United States (H. E. Wright, Jr. and S. C. Porter, eds.). University of Minnesota Press, Minneapolis, 1:1–407.
- BALL, R. M., JR., AND J. C. AVISE. 1992. Mitochondrial DNA phylogeographic differentiation among avian populations and the evolutionary significance of subspecies. The Auk, 109:626–636.
- BERGRENN, W. A., ET AL. 1980. Towards a Quaternary time scale. Quaternary Research, 13:277–302
- BLACK, C. C. 1963. A review of the North American Tertiary Sciuridae. Bulletin of the Museum of Comparative Zoology, 130:113–248.
- BRITTEN, R. J. 1986. Rates of DNA sequence evolution differ between taxonomic groups. Science, 231: 1393–1398.
- BROWN, W. M., E. M. PRAGER, A. WANG, AND A. C. WILSON. 1982. Mitochondrial DNA sequences of primates: tempo and mode of evolution. Journal of Molecular Evolution, 18:225–239.
- BURT, W. H. 1960. Bacula of North American mammals. Miscellaneous Publications of the Museum of Zoology, University of Michigan, 113:1-76.
- BYUN, S. A., B. F. KOOP, AND T. E. REICHMEN. 1997. North American black bear mtDNA phylogeography: implications for morphology and the Haida Gwaii glacial refugium controversy. Evolution, 51: 1647–1653.
- CHAPMAN, J. A., AND G. A. FELDHAMER. 1981. Sylvilagus aquaticus. Mammalian Species, 151:1-4
- CHAPMAN, J. A., AND G. R. WILLNER. 1981. Sylvilagus palustrus. Mammalian Species, 153:1–3.
- CRONIN, M. A. 1992. Intraspecific variation in mitochondrial DNA of North American cervids. Journal of Mammalogy, 73:70–82
- CRONIN, M. A., S. C. AMSTRUP, AND G. W. GARNER. 1991. Interspecific and intraspecific mitochondrial DNA variation in North American bears (*Ursus*). Canadian Journal of Zoology, 69:2985–2992.
- DALQUEST, W. W. 1948. Mammals of Washington. University of Kansas Publications, Museum of Natural History, 2:1–444.
- DAVIS, M. B. 1983. Quaternary history of deciduous forests of Eastern North America and Europe. Annals of the Missouri Botanical Garden, 70:550–563.
- DEWALT, T. S., P. D. SUDMAN, M. S. HAFNER, AND S. K. DAVIS. 1993. Phylogenetic relationships of pocket gophers (*Cratogeomys* and *Pappogeomys*) based on mitochondrial DNA cytochrome b sequences. Molecular Phylogenetics and Evolution, 2:193–204.
- DOLAN, P. G., AND D. C. CARTER. 1977. Glaucomys volans. Mammalian Species, 78:1-6.
- ESSNER, R. L., JR. 1996. Morphological evolution of the scapulae in flying squirrels (Petauristinae). M.S. thesis, Southeast Missouri State University, Cape Girardeau.

- FELSENSTEIN, J. 1995. PHYLIP (Phylogenetic Inference Package), version 3.57. University of Washington, Seattle. (on disk)
- GAINES, M. S., J. E. DIFFENDORFER, R. H. TAMARIN, AND T. S. WHITTAM. 1997. The effects of habitat fragmentation on the genetic structure of small mammal populations. Journal of Heredity, 88:294– 304.
- GILL, F. B., A. M. MOSTROM, AND A. L. MACK. 1993. Speciation in North American chickadees: I. Patterns of mtDNA genetic divergence. Evolution, 47:195– 212.
- GOOD, D. A. 1989. Hybridization and cryptic species in *Dicamptodon* (Caudata: Dicamptodontidae). Evolution, 43:728–744.
- GREEN, D. M., T. F. SHARBEL, J. KEARSLEY, AND H. KAISER. 1996. Postglacial range fluctuation, genetic subdivision and speciation in the western North American spotted frog complex, *Rana pretiosa*. Evolution, 50:374–390.
- HAFNER, D. J. 1984. Evolutionary relationships of the Nearctic Sciuridae. Pp. 3–23, *in* The biology of ground-dwelling squirrels (J. O. Murie and G. R. Michener, eds.). University of Nebraska Press, Lincoln.
- HALL, E. R. 1981. The mammals of North America. Second ed. John Wiley & Sons, New York, 1:1–600 + 90.
- HIBBARD, C. W., D. E. RAY, D. E. SAVAGE, D. W. TAY-LOR, AND J. E. GUILDAY. 1965. Quaternary mammals of North America. Pp. 509–525, *in* The Quaternary of the United States (H. E. Wright, Jr. and D. G. Frey, eds.). Princeton University Press, Princeton, New Jersey.
- HIGHT, M. E., M. GOODMAN, AND W. PRYCHODKO. 1974. Immunological studies of the Sciuridae. Systematic Zoology, 23:12–25.
- HILLIS, D. M., C. MORITZ, AND B. K. MABLE. 1996. Molecular systematics. Sinauer Associates, Inc., Publishers, Sunderland, Massachusetts.
- IRWIN, D. M., T. D. KOCHER, AND A. C. WILSON. 1991. Evolution of the cytochrome *b* gene of mammals. Journal of Molecular Evolution, 32:128–144.
- KIMURA, M. 1980. A simple model for estimating evolutionary rates of base substitutions through comparative studies of nucleotide sequences. Journal of Molecular Evolution, 16:111–120.
- KURTÉN, B., AND E. ANDERSON. 1980. Pleistocene mammals of North America. Columbia University Press, New York.
- LAWSON, R. 1987. Molecular studies of the thamnophiline snakes: I. the phylogeny of the genus (*Nerodia*). Journal of Herpetology, 21:140–157.
- LI, W.-H., M. TANIMURA, AND P. M. SHARP. 1987. An evaluation of the molecular clock hypothesis using mammalian DNA sequences. Journal of Molecular Evolution, 25:330–342.
- LI, W.-H., G. MANALO, P. M. SHARP, C. O'UHIGIN, AND Y.-W. YANG. 1990. Molecular phylogeny of Rodentia, Lagomorpha, Primates, Artiodactyla, and Carnivora and molecular clocks. Proceedings of the National Academy of Sciences, 87:6703–6707.
- MADDISON, W. P., AND D. R. MADDISON. 1992. Mac-Clade, version 3.0. Sinauer Associates, Inc., Sunderland, Massachusetts. (on disk)

- MULLIS, K. B., AND F. A. FALOONA. 1987. Specific synthesis of DNA in vitro via a polymerase catalyzed chain reaction. Methods in Enzymology, 155:335– 350.
- NADLER, C. F., AND D. A. SUTTON. 1967. Chromosomes of some squirrels (Mammalia—Sciuridae) from the genera Sciurus and Glaucomys. Experientia, 23: 249-251.
- NOWAK, R. M. 1991. Walker's mammals of the world. Fifth ed. The Johns Hopkins University Press, Baltimore, Maryland, 1:1-642.
- PATTON, J. L., AND M. F. SMITH. 1994. Paraphyly, polyphyly, and the nature of species boundaries in pocket gophers (Genus *Thomomys*). Systematic Biology, 43:11–26.
- PETERSON, L. C., AND G. P. LOHMANN. 1982. Major changes in Atlantic deep and bottom waters 700,000 yr ago: benthonic faraminiferal evidence from the south Atlantic. Quaternary Research, 15:26–38.
- RAUSCH, V. R., AND R. L. RAUSCH. 1982. The karyotype of the Eurasian flying squirrel, *Pteromys volans* (L.), with a consideration of karyotypic and other distinctions in *Glaucomys* spp. (Rodentia: Sciuridae). Proceedings of the Biological Society of Washington, 95:58-66.
- RITCHIE, J. C. 1987. Past and present vegetation of the far northwest of Canada. University of Toronto Press, Toronto, Ontario, Canada.
- SAIKI, R. K., ET AL. 1988. Primer-directed enzymatic amplification of DNA with a thermostable DNA polymerase. Science, 239:487–491.
- SANGER, F., S. NICKLON, AND A. R. COULSON. 1977. DNA sequencing with chain-terminating inhibitors. Proceedings of the National Academy of Sciences, 74:5463–5467.
- SCHINDLER, A.-M., R. J. LOW, AND K. BENIRSCHKE. 1973. The chromosomes of the New World flying squirrels (*Glaucomys volans* and *Glaucomys sabrinus*) with special reference to autosomal heterochromatin. Cytologia, 38:137–146.
- SWOFFORD, D. L. 1993. PAUP: Phylogenetic Analysis Using Parsimony, version 3.1. Illinois Natural History Survey, Champaign. (on disk)
- SWOFFORD D. L., G. J. OLSEN, P. J. WADDELL, AND D. M. HILLIS. 1996. Phylogenetic inference. Pp. 407– 515, in Molecular systematics (D. M Hillis, C. Moritz, and B. K. Mable, eds.). Sinauer Associates, Inc., Publishers, Sunderland, Massachusetts.
- THOMAS, W. K., AND S. L. MARTIN. 1993. A recent origin of marmots. Molecular Phylogenetics and Evolution, 2:330–336.
- THORINGTON, R. W., A. L. MUSANTE, C. G. ANDERSON, AND K. DARROW. 1996. Validity of three genera of flying squirrels: *Eoglaucomys, Glaucomys,* and *Hylopetes.* Journal of Mammalogy, 77:69–83.
- WALSH, P. S., D. A. METZGER, AND R. HIGUCHI. 1991. Chelex 100 as a medium for simple extraction of DNA for PCR-based typing from forensic material. Biotechniques, 10:506–513.
- WEIGL, P. D. 1969. The distribution of the flying squirrels, *Glaucomys volans* and *G. sabrinus*: an evaluation of the competitive exclusion idea. Ph.D. dissertation, Duke University, Durham, North Carolina.
- WELLS-GOSLING, N., AND L. R. HEANEY. 1984. Glaucomys sabrinus. Mammalian Species, 229:1–8.

- WESTGATE, J. A., D. J. EASTERBROOK, N. D. NAESER, AND R. J. CARSON. 1987. Lake Tapps Tephra: an early Pleistocene stratigraphic marker in the Puget Lowland, Washington. Quaternary Research, 28: 340-355.
- WHITEHEAD, D. R. 1965. Palynology and Pleistocene phytogeography of unglaciated eastern North America. Pp. 417–432, *in* The Quaternary of the United States (H. E. Wright, Jr. and D. G. Frey, eds.). Princeton University Press, Princeton, New Jersey.
- WILEY, E. O., AND R. L. MAYDEN. 1985. Species and speciation in phylogenetic systematics with examples from the North American fish fauna. Annals of the Missouri Botanical Garden, 72:596–635.

WOODING, S., AND R. WARD. 1997. Phylogeography

and Pleistocene evolution in the North American black bear. Molecular Biology and Evolution, 14: 1096–1105.

- WRIGHT, H. E., JR., AND D. G. FREY (EDS.). 1965. The Quaternary of the United States. Princeton University Press, Princeton, New Jersey.
- WU, C.-I., AND W.-H. LI. 1985. Evidence for higher rates of nucleotide substitution in rodents than in man. Proceedings of the National Academy of Sciences, 82:1741–1745.
- ZINK, R. M. 1996. Comparative phylogeography of North American birds. Evolution, 50: 308-317.

Submitted 17 November 1997. Accepted 30 May 1998.

Associate Editor was Janet K. Braun.